

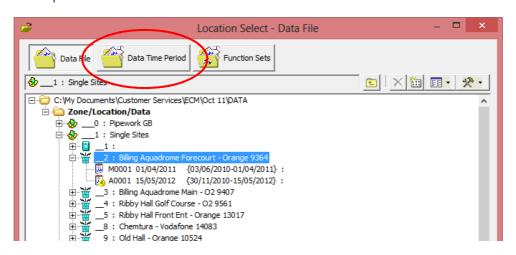
Ref: FAQ0247 Version: 1.0

Title-Radwin-viewing all data on 1 graph

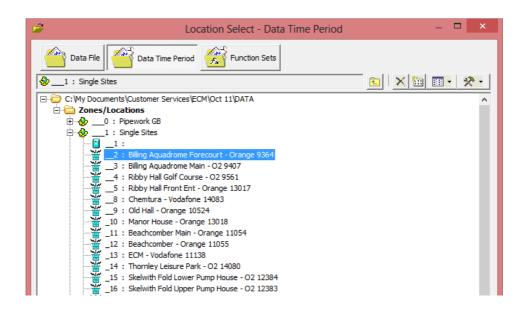
Made By: AB 21/09/15 (Issue 2)

How to see both Manual and Autocall downloaded data on the same graph in Radwin View.

Open your Radwin logger Database as follows – however instead of selecting 'Data File' instead select 'Data Time period' -



You should now see the below screen -



Highlight the logger and double click on the logger to reveal the next screen –









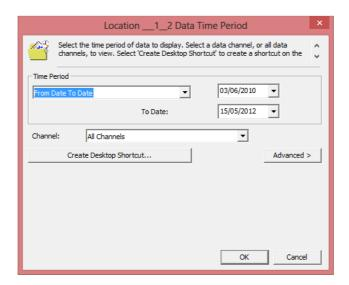
Ref: FAQ0247

Version: 1.0

Title-Radwin-viewing all data on 1 graph

Made By: AB 21/09/15

(Issue 2)



There are a number of options available which will allow you to see the combined graph.

Document History:

Document History			
Edition	Date of Issue	Modification	Notes
1st	03/01/13	Release	
2nd	17/09/15	Format update	